

INTERNATIONAL JOURNAL OF RESEARCHES IN BIOSCIENCES, AGRICULTURE AND TECHNOLOGY © VISHWASHANTI MULTIPURPOSE SOCIETY (Global Peace Multipurpose Society) R. No. MH-659/13(N)

www.vmsindia.org

IN VITRO ANTIBACTERIAL ACTIVITY OF ASPARAGUS RACEMOSUS , HEMIDESMUS INDICUS AND ASTERCANTHA LONGIFOLIA AGAINST URINARY PATHOGENS

Manish Wasamwar¹, Vijay Wadhai¹ and Gopal Gond²

¹Centre for Higher Learning and Research in Microbiology, Sardar Patel Mahavidyalaya, Chandrapur

² Guru Nanak Science College, Ballarpur, Dist- Chandrapur

manishwasamwar@gmail.com

Abstract

Asparagus recemosus, Hemidesmus indicus and Astercantha longifolia were used as a medicinal plants traditionally to cure urinary tract infection. In our study, the clean catch urine specimens were collected from various hospitals and pathology laboratories in chandrapur and Gadchiroli district and selected herbs were collected from selected areas of chandrapur and Gadchiroli district of Maharashtra state. The antibacterial activity of methanol extract of Asparagus recemosus, Hemidesmus indicus and Astercantha longifolia were studied against the bacterial strains isolated from the urine specimen of the patients suffering from Urinary tract infection. The selected herbs shows significant antibacterial activity against the urinary pathogens isolated from patient. The present study gives new idea to doctors to treat the patient suffering from multidrug resistant urinary tract infection and prevent the patients from side effects of antibiotic and other synthetic chemotherapeutic agents.

Keywords:- Urinary tract infection, Asparagus recemosus, Hemidesmus indicus, Astercantha longifilia, Uropathogens, Antibacterial activity.

Introduction

Plants has been source of medicines from ancient time. Herbs used as medicine traditionally around the world and its medicinal properties are reported in traditional system of medicine such as Ayurveda, Unani and Sidhha (Sharma P.C,2005). Antibiotic resistance is a global problem in public health sector and antibiotics are responsible to develop multidrug resistant strains (Westh H 2003). Increase in resistance of antibiotics and other synthetic chemotherapeutic agents researchers needs to find the other agents such as medicinal plants as a antibacterial therapy and various herbs promising antibacterial shows activity(Wannisosorn B. 2005)

Asparagus recemosus in commonly known as Shatawari which belonging to family Lilaceceae, includes 300 species around the world. The root shows wide range of medicinal properties and used in Urinary tract infection ,gastric ulcers, Dyspepsia and nervous disorders (Goyal R. K. 2005). It is also used as Antiseptic, antihelminthic and antidirrhoeal (Dhiman A. K. 2005)

Hemidesmus indicus (Linn) commonly known as Indian Sarsaparilla or Anantmool belonging to family Asclepiadaceae. Root of Hemidesmus indicus is used against various diseases such as, urinary tract infection, Skin infections, Diarrhoea, Eye infection, fever, bronchitis, Rheumatism, gastric disorders,

Blood infections etc. (Ratha, M.2012) (Shriram S.2014).

Astercantha longifilia is commonly known as Talmalkhana which belonging to family Acanthaceae. Root of Astercantha longifolia is used against various diseases such as urinary tract infection, dysentery , pain , inflammation , oedema, gout, diuretic ,diabetes etc. (Chopra RN,1956)(Christibai JEV. 2012).

Our aim to find out the antibacterial activity of Asparagus recemosus, Hemidesmus indicus and Astercantha longifilia against the urinary pathogens isolated from the patients suffering from urinary tract infection in chandrapur and Gadchiroli district of Maharashtra state.

Materials and Methods

Collection and extraction of plant material: The root of Asparagus recemosus were collected from forest area of Gadchiroli district, root of Hemidesmus indicus were collected from agriculture land of Gondpipari Taluka of Chandrapur district and root of Astercantha longifolia were collected from paddy field of Ganeshpipari village of Gondpipari taluka of Chandrapur District, Maharashtra state, India. The roots of plant material were dried and subjected to grinding to prepare fine powder and finally methanol extract was prepared.


Collection of Urine specimens and isolation and identification of organisms: -Total 100 clean catch urine specimens was collected from indoor and outdoor patients from various hospitals and pathology laboratories in chandrapur area in sterile disposable containers in aseptic condition. The loopful of the sample are cultured on Nutrient agar plates. Isolated colonies are separately cultured on UTI isolation agar plates (Himedia).

Antibacterial Assay: - Antibacterial activity of methanol extract of Asparagus resimosus, Hemidesmus indicusand Astercantha longofolia(2 ug/ul and 1 ug/ul conc. in D.M.S.O.) ,was done by agar well diffusion method on Muller Hinton agar plates against isolated urinary pathogens such as . E. Coli species, Proteus ,Klebsiella species and Staphylococcus species.(Parez. 1990). standard antibiotic, Nitrofurantoin was used as positive control and the antibiotic assay was done by agar disc diffusion method by using Mullet Hinton agar plates (Bauer et. al. 1966).

Result and Disscusion

In our study 72 out of 100 urine samples were showed significant growth on culture medium and from which 7 urine samples showed mix infection. Total 79 colonies of isolates shows uropathogens such as *E. coli, Klebsiella species*, *Proteus species* and *Staphylococcus species* and these isolates were selected for antibacterial assay.

In various isolates ,methanol extract of 2 ug/ul conc.of Asparagus *recemosus* , *E. coli* show maximum zone of inhibition was 20 mm ,






Klebsiella species shows 17 mm, Prtoeus species shows 24 mm and Staphylococcus species shows 15 mm. At extract of lug/ul conc., E. coli show maximum zone of inhibition was 18 mm, klebsiella species shows 15 mm, Proteus species shows 22 mm and Staphylococcus species shows 13 mm. Methanol of 2 ug/ul conc.of Hemidesmus extract , E. coli show maximum zone of indicus inhibition was 16 mm, klebsiella species shows 14 mm, Prtoeus species shows 12 mm and Staphylococcus species shows 18 mm. extract of lug/ul conc., E. coli show maximum zone of inhibition was 12 mm, klebsiella species shows 10 mm, Proteus species shows 10 mm and Staphylococcus species shows 14 mm. Methanol extract of 2 ug/ul conc.of Astercantha longifolia , E. coli show maximum zone of inhibition was 18 mm , klebsiella species shows 12 mm, Prtoeus species shows 14 mm and Staphylococcus species shows 20 mm. At extract of lug/ul conc., E. coli show maximum zone of inhibition was 13 mm, klebsiella species shows 11 mm , Proteus species shows 12 mm and Staphylococcus species shows 17 mm. In our study, themethanol extract of Asparagus recemosus, Hemidesmus indicusand Astercantha longifolia shows significant antibacterial activity against uropathogens such as E. Coli ,Klebsiella species, Proteus species and Staphylococcus species. Many researchers have reported that the resimosus (Patel LS Asparagus ,2013), Hemidesmus indicus (Priydarsini, et al., 2014)and Astercantha longofolia.(Ashvini UH et. al.2014) show antibacterial properties.





Figure 1 - In vitro antibacterial activity of root extract of *Asparagus racemosus* in uropathogens showing zone of clearance (a) *E. Coli*, (b) *Klebsiella Species*, (c) *Proteus species* and (d) *Staphylococcus species*.










Figure 2 - In vitro antibacterial activity of root extract of *Hemidesmus indicus* in uropathogens showing zone of clearance (a) *E. Coli*, (b) *Klebsiella Species*, (c) *Proteus species* and (d) *Staphylococcus species*.

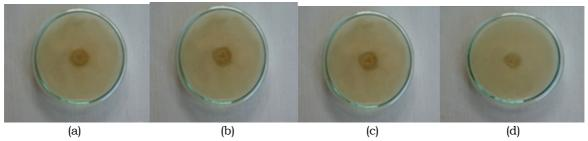


Figure 3 - In vitro antibacterial activity of root extract of $Astercantha\ longifolia$ in uropathogens showing zone of clearance (a) $E.\ Coli$, (b) $Klebsiella\ Species$, (c) $Proteus\ species$ and (d) $Staphylococcus\ species$.

Conclusion

The present study shows that the Asparagus racemosus, Hemidesmus indicusand Astercantha longifiliashows antibacterial activity against the uropathogens such as E. Coli, Klebsiella species, Proteus species and Staphylococcus species. Further the study helps to use these plant as antibacterial in urinary tract infection to cure the multidrug resistant urinary tract infection and prevent the patient from side effect due to use of synthetic chemotherapeutic agents.

Refferences

Ashvini UH, Madhuri S., Shrilaxmi NS,Prashanth TR, Rudrappa D(2014). Antimicrobioal and radical sceening activity of *Astercantha Longifolia*(L.) Nees (Acanthaceae). An Int J of Adv. in phrma sciences. 5, 4:2178-2183.

Bauer, AW, KirbyAM, SherrisJC, and Turck M (1966). Antibiotic succeptibility test by Standardizes single disc method. 45: 496-496.

Chopra RN, Nayer SL, Chopra IC (1956). Glossary of Indian Medicinal plants, National Institute of science and communication. CSIR publication, New Delhi, India, 330-332.

Christibai JEV ,Saraswathi R, Dhanasekar S (2012). Invitro Antibacterial and antifungul activities along with X-ray irradiation studies of medicinal plant *Hygrophila auriculata*.Int. J. of pharmacy and Phrmceu. Sci. 49:352-358.

Dhiman A. K.(2005). In: wild medicinal plants of India(with ethno-medicinal uses) , Publ. by Bishan Pal singh and Mahendra pal singh $\,$ 23-A , New Connaught place , Dehradun.

Goyal R. K., Singh J. and Lal H (2003). Antiulcer drugs from indigenous sources in imphasis on *Musa sapientum*, *Tamrabhasma*, *Asparagus resimoses*, *and Zingiber ofdicinale*. Indian J Pharmacol.; 34(2)100-110.

Parez., C.(1990). An antibiotic assay by agar well diffusion method $Acta\ Biol\ Med\ Exp\ 15$: 113-115

Priydarsini, M., Bhardwaj, S. & Sheeba, E.(2014). Isolation, identification of microbial isolates from urinary tract infection patients and evalution of antimicrobial activity using plant extract. Volume 3, pp. 153-160.

Ratha, M, K Subha, G Senthikumar, and A Paneerselvam (2012). "Screening of phytochemical and antibacterial activity of Hemidesmus indicus (L.) and Vetiveria zizanoides(L)." Europian Journal of experimental Biology 2: 363-368.

Shriram S, Laxmi T (2014). "Antibacterial evalution of herbal extract against *Streptococcus mutans*: An in vitro study." *Journal of Chemical and Pharmaceutical Research* 6, no. 1: 678-680.

Sharma P.C., Yelne M.B., Dennis T. J., Joshi A., Billore K. V (2005). Database on medicinal plants used in Ayurveda ,Central council for Research in Ayurveda and Sidhha, Dept of ISM & H Min, of Health and Famil Welfare, Govt of India,

Westh H ,Zinn CS ,Rosdahi VT (2003). An international multicenter study of antimicrobial consumption and resistance in *Staphylococcus aureus* isolates from 15 hospitals in 14 countries. Microb. Drug Resist.10:169-176.

Wannisosorn B , Jarikasem S, Siriwangchai T,Thubthimthed S(2005). Antibacterial properties of essential oils from Thai medicinal plants. Fitoterapia.,76:233-236.