A Double-Blind Peer Reviewed & Refereed Journal



Original Article



INTERNATIONAL JOURNAL OF RESEARCHES IN BIOSCIENCES, AGRICULTURE AND TECHNOLOGY

© VMS RESEARCH FOUNDATION www.ijrbat.in

FACE RECOGNITION USING FEATURE EXTRACTION TECHNIQUE

J. K. Keche¹, M. T. Wanjari² and M. P. Dhore³

¹Dept. of Computer Science, SSESA's Science College, Congress Nagar, Nagpur-12(MS), India ²Dept. of Computer Science, SSESA's Science College, Congress Nagar, Nagpur-12(MS), India ³SSESA's Science College, Congress Nagar, Nagpur-12(MS), India Corresponding Email:

Communicated + 15 01 0002	Revision : 20.02.2023 & 02.03.2023	Published : 30.05.2023
Communicated : 15.01.2023	Accepted : 27.03.2023	Published : 30.05.2023

ABSTRACT:

Face Recognition is a type of biometric software application. It is an active and alive research field spread over the several areas, machine learning, image analysis, image processing, pattern matching-recognition and neural networks. It is hand-free and non-intrusive method of identifying individual human faces by the feature extraction technique and classification of faces. Feature extraction is one of the most important researches in computer vision. This paper compares the different feature extraction approaches such as Gabor Filter, Singular Value Decomposition (SVD), Discrete Cosine Transform, Discrete Wavelet Transform, and Dimensional Reduction techniques such as eigen-face approach (PCA), fisher-face approach (LDA) are used to extract the useful features for human face recognition. The main focus of this paper is to improve the robustness of Automatic Face Recognition Systems.

Keywords :- Face recognition, Feature extraction. Gabor Filter, DCT, SVD, PCA, LDA.

INTRODUCTION:

A biometric system is a pattern recognition system that operates by acquiring biometric data from an individual, extracting a feature set from the acquired data, and comparing this feature set against the template set in the database. When the first time user uses a biometric system called as enrolment. During this, biometric information from an individual is captured and stored in the database. Then biometric information is detected and compared with the stored information at the time of enrolment. The sensor is the interface between the real world and the system. Any biometric system[1] includes two different modes: verification mode and identification mode.

FACE RECOGNITION

Face is one of the most acceptable biometrics because of most common method of identification which use in their visual interaction. There are two primary approaches to the identification based on face recognition. The first approach is Transform approach [2-3] and the most popular vectors are eigenfaces. Each eigenface is derived from covariance analysis of face image, two faces are considered to be identical if they are nearly close in eigenface feature space. Another approach is Attribute-based [4]. The facial attributes like eyes, eyebrows, nose, mouth, shape of the face, shape of the mouth, etc are extracted from the face images for the identity of a person. The invariance of geometric properties among the face features is used for recognizing the face.

The main advantages of face biometrics is that this method is hands-free and non-intrusive (identification can continuously be performed from a distance). It has high accuracy in recognition in environment and highly approved by the majority of users. Face recognition is an active and live research area as face verification is used in applications like face tracking, CCTV, criminal detection, forensic evidence etc. to enable this biometric technology we require a PC camera or video camera. As mentioned by Anil K. Jain et al., the two most popular recognition approaches are [1]:

- Measuring the location and shape of facial attributes (e.g. distances between pupils or from nose to lip or chin);
- Analyzing the overall face image as "a weighted combination of a number of canonical faces".

Detecting faces in a given image and recognizing persons based on their face images are classical object recognition problem that have received extensive attention. Because of advances in information technology and demand for high security and surveillance, human face recognition is one of the most important biometrics. This work is motivated to develop a feature extraction technique for recognising human face.

FEATURE EXTRACTION TECHNIQUES

Face recognition commonly includes feature extraction, feature reduction and recognition or classification. Many researchers have tried to develop various feature extraction[5-8] techniques for human face recognition. They specify various existing techniques of feature extraction for human face recognition process. Feature extraction is to find the most representative description of the faces, making them can be most easily distinguished from others.

The usage of a mixture of techniques makes it difficult to classify these systems based purely on what types of techniques they use for feature representation or classification [5]. Recognition or classification is to choose the best available measure method such as Euclidean distance, which is used to classify the feature of face images present in the database and test image. Features may be symbolic, numerical or both. The various feature extraction techniques for



human face recognition are divided into Geometric Photometric and approaches. Geometric approaches consider individual features such as eyes, nose, mouth and a shape of the head and then develop a face model based on the size and the position of these characteristics. In photometric approaches the statistical values are extracted, subsequently, these values are compared with the related templates.

Gabor Filter:

The Gabor filter [9-13] is an image processing tool which is applied for feature extraction that stores the information about the digital images [9]. Gabor functions first proposed by Dennis Gabor as a tool for signal detection in noise. Denis Gabor [10] showed that there exists a "quantum principle" for information. The timefrequency domain for 1D signal must necessarily be quantized so that no signal or filter can occupy less than certain minimal area in it. A large number of researches have been devoted to feature extraction based on Gabor filter [11-12,14].

The characteristics of Gabor wavelets are quite similar to those of human visual system for frequency and orientation representations. This Gabor-wavelet based extraction of features directly from the gray-level images is successful and widely been applied to texture segmentation and fingerprint recognition. Gabor Wavelet filter works as a band pass filter for the local spatial frequency distribution, achieving an optimal resolution in both spatial and frequency domains.

A face image is convolved with Gabor filter of five spatial frequencies and eight orientations, The Gabor filters with the different frequencies and orientations, which form the Gabor filter bank, have been used to extract features of face images. Following figure shows a family of Gabor wavelets on ORL face image.



The basic idea behind SVD[17] is taking high variable set of data points and reducing it to a lower dimension set that better exposes the substructure of the original data more clearly by ordering the lower dimensional data from most variance to the least. It is a powerful linear algebra technique for solving linear-equations in the least-square sense, and works even for singular matrices or matrices numerically close to singular.

The SVD are known to be more robust than usual eigen vectors of covariance matrix. This is because, the robustness are determined by the directional vectors rather than mere scalar quantity like magnitudes (Singular value stored in S). SVD can be used to find a solution of a set of linear equations corresponding to a singular matrix that has no exact solution it locates the closest possible solution in a least-square sense [18]. The advantage of SVD over eigen decomposition that for a prescribed accuracy of computation SVD requires half the numerical precision of eigen decomposition [19].

Discrete Cosine Transform:

The Discrete Cosine Transform (DCT) [20-21] captures both frequency and location information (location in time). DCT is similar to the Discrete Fourier Transform (DFT) in the sense that they transform a signal or image from the spatial domain to the frequency domain, use sinusoidal base functions, and exhibit good decorrelation and energy compaction characteristics. Discrete Cosine Transform (DCT) of an N*M image has used for feature extraction. In this matrix high frequency components are located at the top left corner of the matrix and the low frequency components are located at the bottom right corner of the matrix. The selection static coefficient selection approach is used for the coefficient. In this approach the most prominent coefficients are selected from a DC



coefficient [19,20,22] using zigzag manner diagonally as Figure 5.

Above figure 5 shows two components AC (Alternate Current) and DC (Direct Current) [23]. The AC components represent individual pixel value while DC component represents the whole image. Discrete Cosine Transform has the properties of decorrelation, energy compaction, orthogonality and separability. The advantages of DCT [20] feature extraction is a better job of concentrating energy in to lower order coefficients. The disadvantage of the DCT feature extraction technique is that the DCT features are sensitive to changes in the illumination direction. Only spatial co-relation of pixel inside the single 2D-block is considered and co-relation from pixel of neighboring block is neglected and the magnitude of the DCT coefficients is not spatially invariant. The output array of Discrete Coefficient Transform coefficients contains DCT is easier integers. to implement computationally and also efficient to consider a set of basic functions which given a known input array size 8×8 [24].

Principal Component Analysis:

Principal Component Analysis (PCA) [25-31] is a dimensionality reduction technique that is used for image recognition and compression. This reduction in dimensions removes information that is not useful and precisely decomposes the face structure into orthogonal (uncorrelated) components known as Eigen faces. In PCA, Eigenfaces recognition derives its name from the German prefix 'eigen', meaning 'own' or 'individual'. The basic idea of using the eigenfaces was first proposed by Kirby and Sirovich [26] using Karhunen-Loeve(KL) transform to represent human faces. This approach was very successful in representing faces using the above mentioned analysis. It is also known as Karhunen-Loeve transformation (KLT) or eigenspace projection [25-26]. In this method, faces are represented by a linear

Page 128

combination of weighted eigenvector, known as eigenfaces. PCA can be applied to the task of face recognition by converting the pixels of an image into a number of eigenface feature vectors, which can then be compared to measure the similarity of two face images.

The PCA algorithm is as follows:

1. Acquire an initial set of face images (the training set and testing set) and form its feature vector representation.

2. Calculate the covariance matrix.

3. Form the Eigen-faces according to the highest Eigen value of the covariance matrix.

4. Classify the given face image, according to the Euclidean distance and threshold values.

Linear Discriminant Analysis (LDA):

Linear Discriminant Analysis (LDA) [32-35] is a powerful face recognition technique that overcomes the limitation of Principal Component Analysis technique by applying the linear discriminant criterion. LDA is a dimensionality reduction technique which is used only for classification problem not for regression. The main aim is to find the linear combinations of the data that maximize the between-class variability while minimizing the within-class variability. This means it tries to find a new reduced subspace that provides the best separation between the different classes in the input data. Each face image is considered in higher dimensional space. After applying LDA to the data to get new vectors called as Fisher faces. The face image is then projected from two dimensional spaces to C dimensional space, where C is the number of classes of the images. The LDA method tries to find the subspace that discriminates different face classes.

The LDA algorithm is applied to all face images as below:

1. Acquire the training set and test set of face images and form its feature vector representation.



2. Calculate the within class and betweenclass covariance matrices S_W and S_B matrices.

3. Classify the given face image, according to the Euclidean distance and threshold values.

Discrete Wavelet Transform (DWT):

Discrete Wavelet Transform (DWT) [36] is used in image and signal analysis. It decomposes an image into a set of basic functions called wavelets and the decomposition is defined as the resolution of an image. Wavelets are functions that satisfy certain mathematical requirements and are used in presenting data or other functions, similar to sine and cosine in the Fourier transform. However, it represents data at different scales or resolutions, which distinguishes it from the Fourier transform. Two-dimensional DWT is implemented as a set of filter banks, comprising of a cascaded scheme of high-pass and low-pass filters. 2D-DWT decomposes an image into 4 "sub-bands" that are localized in frequency and orientation, by LL, HL, LH, HH [37].

Discrete Wavelet Transform (DWT) [38-40] is obtained by filtering the signal through a series of digital filters at different scales. The scaling operation is done by changing the resolution of the signal by the process of subsampling. In DWT, the input sequence is decomposed into low-pass and high-pass sub-bands, each consisting of half the number of samples in the original sequence. The band LL is a closer approximation to the original image. The bands LH and HL record the changes of the image along horizontal and vertical directions, respectively. The HH band shows the high frequency component of the image. Second level decomposition can then be conducted on the LL sub band. The various wavelet transforms like Daubechies wavelets, Coiflets, Biorthogonal wavelets, and Symlets are different in mathematical properties such as symmetry, number of vanishing and moments orthogonality.

Classification Technique:

After extracting the face features, the next step is to classify the face image using classification [41]. Classification techniques [42-44] such as supervised or unsupervised learning will then be selected on the basis of the training data sets. Various classification techniques will be compared with the training data, so that an appropriate decision rule is selected for subsequent classification. The classified results should be checked and verified for the recognition accuracy and reliability.

Appearance-based face recognition algorithms use a wide variety of classification methods. Sometimes two or more classifiers are combined to achieve better results. According to Jain, Duin and Mao [43], there are three concepts that are the key in building a classifier - similarity, probability and decision boundaries.

The goal of achieving correct classification rate according to the characteristics required has been always desired. Feature extraction greatly affects the design, development and performance of the classifier, and it is one of the core issues of face recognition research.

CONCLUSION:

an important component of pattern As recognition, feature extraction has been paid close attention by many scholars, and currently has become one of the research hot spots in the field of pattern recognition. This paper deals with feature extraction techniques for human face recognition. We have presented different approaches to automatic face recognition using different feature concepts of extraction techniques with classifications. The main focus was to improve the robustness of Automatic Recognition Systems Face taking into consideration different variations of face images of each individual.

REFERENCES:

Anil K. Jain, Arun Ross and Salil Prabhakar, "An Introduction to Biometric Recognition", IEEE Transactions on Circuits and Systems for Video Technology, Vol. 14, No. 1, January 2004.

M. Turk and A. Pentland, "Eigenfaces for recognition", Journal of Cognitive Neuroscience, Vol. 3, No. 1, pp. 71-86, 1991.

- D. Swets and J. J. Weng, "Using discriminant eigen features for image retrieval", IEEE Trans. Pattern Analysis and Machine Intelligence, Vol. 18, pp. 831-836, August 1996.
- J. J. Atick, P. A. Griffin, and A. N. Redlich,
 "Statistical approach to shape from shading: Reconstruction of 3dimensional face surfaces from single 2-dimensional images," Neural Computation, Vol. 8, pp. 1321-1340, August 1996.
- R. Chellappa, C. L. Wilson, and S. Sirohey, "Human and Machine Recognition of Faces: A Survey", Proc. IEEE, Vol. 83, No. 5, pp. 705-741, May. 1995.
- H. Wechsler, P. Phillips, V. Bruce, F. Soulie, and T. Huang, "Face Recognition: From Theory to Applications", Springer-Verlag, 1996.
- Barrett, William A. 1998. A Survey of Face Recognition Algorithms and Testing Results. Proceedings of the IEEE.
- Zhao, W., Chellapa R., Philips, P.J., and Rosenfield, A., "Face Recognition: A Literature Survey", ACM Computing Surveys, Vol. 35, No. 4, December 2003, pp. 399–458.
- T. Andrysiak, and M. Choras, "Image retrieval based on hierarchical Gabor filters", International

Original Article

Journal of Mathematics and Computer Science, Vol.15, No.4, 2005.

- D. Gabor, "Theory of communication," Journal of IEE, vol. 93, pp. 429-459, 1946.
- C. Liu and H. Welchsler, "Gabor feature classifier for face recognition", in processing of the ICCV, Vol. 2, No. 5, pp 270-275, 2001.
- J. R. Movellan, "Tutorial on Gabor filters", http://mplab.ucsd.edu/tutorials/g abor.pdf.
- M. Zhou, and H. Wei, "Face verification using Gabor Wavelets and AdaBoost", 18th International Conference on Pattern Recognition, pp 404-407, 2006.
- 14Masoud Muhammed Hassan1,*, Haval Ismael Hussein1, Adel Sabry Eesa1 and Ramadhan J. Mstafa1,2 "Face Recognition Based on Gabor Feature Extraction Followed by FastICA and LDA", Computers, Materials & Continua Tech Science Press

DOI:10.32604/cmc.2021.016467

- J. K. Keche, V. K. Yeotikar and M. P Dhore, "Human Face Recognition using Wavelet Transform based Approach", International Journal Computer & Mathematical of Sciences (IJCMS), ISSN 2347 -Volume 8527, З, Issue 9, November 2014.
- J. Zhang, Y. Wang, Z. Zhang, and C. Xia, "Comparison of wavelet, Gabor and curvelet transform for face recognition", Optica Applicata, Vol. XLI, No. 1, 2011.
- S. Noushath, Ashok Rao, and G. Hemantha Kumar, "SVD based Algorithms for Robust Face and



Original Article

Object Recognition in Robot Vision Applications", 24th International Symposium on Automation & Robotics in Construction (ISARC), 2007.

- Milan Sonka, Image Processing, Analysis, and Machine Vision, Thomson Learning, pp. 456-457, 2003.
- Simon Haykin, Neural Networks, Pearson Education, pp. 453-454, 2009.
- Ziad M. Hafed and Martin D. Levine, "Face Recognition Using the Discrete Cosine Transform" International Journal of Computer Vision, 167– 188, 2001.
- Aruna Bhadu, Rajbala Tokas, and Dr. Vijay Kumar, "Facial Expression Recognition Using DCT, Gabor and Wavelet Feature Extraction Techniques", International Journal of Engineering and Innovative Technology (IJEIT) Volume 2, Issue 1, July 2012.
- Debaraj Rana, Sunita Dalai, Bhawna, Sujata Minz, N. Prasanna, Tand Tapasmita apasri Sahu, "Comparative Analysis of Face Recognition using DCT, DWT and PCA for Rotated faces", International Journal of Scientific Research Engineering & Technology (IJSRET), ISSN 2278 -0882 Volume 3, Issue 5, August 2014.
- Bin Jiang, Guo-Sheng Yang, Huan-Long Zhang "Comparative Study Of Dimension Reduction And Recognition Algorithms of DCT And 2d PCA", Proceeding Of The Seventh International Conference On Machine Learning And Cybernetics, Kunming, Ieee Pp. 407-410,12-15 July 2008.



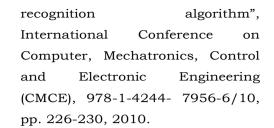
- Surya Kant Tyagi and Pritee Khanna, "Face Recognition Using Discrete Cosine Transform and Nearest Neighbor Discriminant Analysis", IACSIT International Journal of Engineering and Technology, Vol. 4, No. 3, June 2012.
- M.Turk and A. Pentaland, "Face Recognition Using Eigenfaces", Proc. of IEEE, Computer Vision and Pattern Recognition, Maui, Hawai, 1991.
- M. Kirby and L. Sirovich, "Application of the Karhunen-Loeve Procedure for the Characterization of Human Faces" IEEE tran. Pattern Analysis and Machine Intelligence, Vol. 12, No. 1, pp. 103-108, Jan. 1990.
- W. Zhao, R. Chellappa, A. Krishnaswamy, "Discriminant Analysis of Principal Components for Face Recognition", Proc. of the 3rd IEEE International Conference on Automatic Face and Gesture Recognition, 14-16 April 1998, Nara, Japan, pp. 336-341.
- Bruce A. Draper, Kyungim Baek, Marian Stewart Bartlett, and J. Ross Beveridge, "Recognizing faces with PCA and ICA", Computer Vision and Image Understanding 91 (2003) 115–137.
- Jon Shlens, "A Tutorial On Principal Component Analysis", 25 March 2003 | Version 1.
- Shemi P. M. and Ali M. A., "A Principal Component Analysis Method for Recognition of Human Faces: Eigenfaces Approach", International Journal of Electronics Communication and Computer Technology (IJECCT), Volume 2, Issue 3, May 2012.



- Yassin Kortli,1,2,* Maher Jridi,1 Ayman Al Falou,1 and Mohamed Atri3 "Face Recognition Systems: A Survey", Sensors 2020, 20, 342; doi:10.3390/s20020342 www.mdpi.com/journal/sensors
- Georgy Kukharevm and Pawe Forczmanski, "Data Dimensionality Reduction for Face Recognition", Machine GRAPHICS & VISION vol. 2, no. 4, 1993.
- K. Etemad and R. Chellappa,
 "Discriminant analysis for recognition of human face images",
 Journal Optical Society of America A/ Vol. 14, No. 8/August 1997.
- Peter N. Belhumeur, Joao P. Hespanha, and David J. Kriegman, "Eigenfaces vs. Fisherfaces: Recognition Using Class Specific Linear Projection", IEEE Transactions On Pattern Analysis And Machine Intelligence, Vol. 19, No. 7, July 1997.
- Suman Kumar Bhattacharyya, And Kumar Rahul, "Face Recognition By Linear Discriminant Analysis", International Journal of Communication Network Security, ISSN: 2231 – 1882, Volume-2, Issue-2, 2013.
- Z. Xiong and K. Ramchandran, "Wavelet Image Compression," Handbook of Image and Video Processing, A. Bovik, Ed., 2ndedition New York Academic, ch. 4–5, 2005.http://dx.doi.org/10.1016/B 978-012119792-6/50104-2
- J. K. Keche and M. P. Dhore, "Facial Feature Expression Based Approach for Human Face Recognition: A Review", IJISET -International Journal of Innovative

Science, Engineering & Technology, ISSN 2348 – 7968, Vol. 1 Issue 3, May 2014.

- F.Samaira and S. Young, "HMM based architecture for Face Identification", Image and Computer Vision,vol. 12, pp. 537-583,October 1994.
- Prashant Joshi and S. S. Deshmukh, "2D-DCT HMM Based Approach for Face Recognition |, International Journal Of Innovative Research & Development, Vol. 3 issue 6.
- Rajeshwar Dass. Ritu Rani, and Dharmender Kumar, "Face Recognition Techniques: A Review", International Journal of Engineering Research and Development e-ISSN: 2278-067X, p-ISSN: 2278-800X, Volume 4, Issue 7 (November 2012), PP. 70-78.
- JingHua Cao, YanZhong Ran, ZhiJun Xu, "A new kernel function based face



OPEN

ACCESS

- I. Marques and M. Grana, "Face recognition algorithms", Proyectos Fin de Carrera, Universidad del Pais Vasco - Euskal Herriko, 2010.
- A. Jain, R. Duin, and J. Mao, "Statistical pattern recognition: A review", IEEE Transactions on Pattern Analysis and Machine Intelligence, 22(1):4–37, January 2000.
- Chi-Kien Tran and Tsair-Fwu Lee. "Improving Recognition Face Performance Using Similarity Feature-based Selection and Classification Algorithm", Journal of Information Hiding and Multimedia Signal Processing, Volume 6, Number 1, January 2015.

 \odot \odot



Original Article

Table 1: Similarity based Classifiers

Method	Description
Template Matching	Assign sample to most similar template
Nearest Mean	Assign pattern to nearest class mean
1-Nearest Neighbor (1-NN)	Assign pattern to nearest pattern's class
k-Nearest Neighbor (k-NN)	Like 1-NN, but assign to the majority of k-nearest pattern
Subspace Method	Assign pattern to nearest class subspace

Table 2: Probability based Classifiers

Method		Description		
Neural	Network	Classifier which maps any input pattern to a number of		
Classifier		classifications.		
Bayes Classifie	er	Assign pattern to the class with the highest estimated posterior probability		
Logistic Classi	Predicates probability using logistic curve method			
Parzen Classifier Bayesian classifier with Parzen density estimates				

Table 3: Decision boundary based Classifiers

Method	Description		
Minimum Distance Classifier	Identity covariance matrix. Euclidean distance		
Fisher Linear Discriminant (FLD)	Linear classifier. Can use MSE optimization.		
Binary Decision Tree (BDT)	Nodes are features. Can use FLD.		
Perceptron	Iterative optimization of a classifier (e.g. FLD)		
Multi-layer Perceptron	Two or more layers. Uses sigmoid transfer functions.		
Radial Basis Network (RBN)	Optimization of a Multi-layer perceptron. One layer at least uses Gaussian transfer functions.		
Support Vector Machines (SVM)	Maximizes margin between two classes.		



Original Article

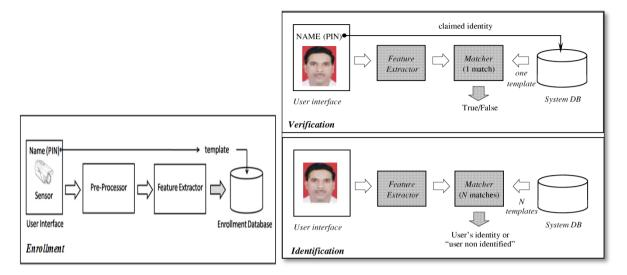
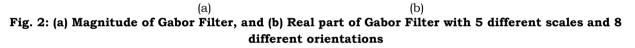
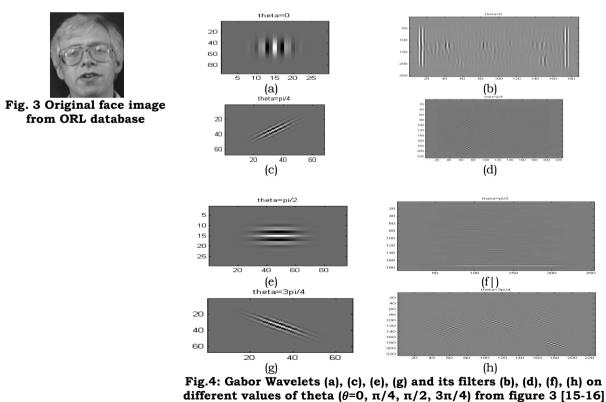


Fig. 1: Block diagram of a biometric system [1].

-	-	-		-	-	-		-	*	- Ulije Li	-////	- 00	- (11)-	- M	
		-	-	-	-	-	-		#	111	1111	-100-	1111	$\langle \rangle$	#
								-	-	11	111	THE	1111	11	#
											m	ш		\parallel	
												11	~		





 $_{\rm Page}135$





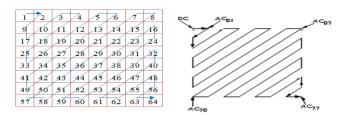


Fig. 5: Zigzag Scanning of DCT coefficients of 8x8 pixel image for Feature Vector

LL1 HL1 HL1 LH1 HH1 LH2 LH1 HH1			LL2	HL2	
	LL1	HL1	LH2	HH2	HL1
	LH1	HH1	LH1		HH1

(a) (b) Fig.6: Discrete Wavelet Transform: a) 1-D DWT b) 2 level 2-D DWT



Fig. 7: Original face image from ORL and its 2D-Decomposition at level 1

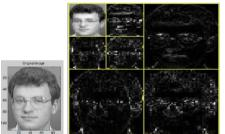


Fig. 8: Original face image from ORL and its 2D-Decomposition at level 2

